

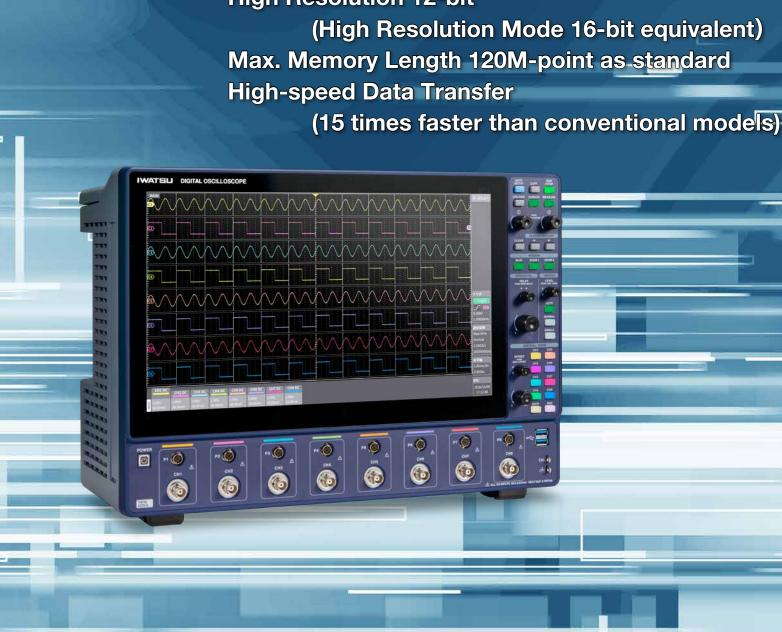
## The New Standard of High Resolution Digital Oscilloscope

■ Brilliant Display ■ Intuitive Operation ■ Fast Boot-up

Large 15.6-inch FULL HD with Touch Screen, Butons and Knobs Approx. 30 seconds

Max. 8 Channels

**High Resolution 12-bit** 



# **Brilliant** Dispaly

Easy-to-read Measurement Parameter Display. Large Size Full HD Monitor displays waveform details.

# Intuitive Operation

Comfortable operation with user-friendly Touch Screen, Buttons and Knobs.

# Fast Boot-up

Quick Start-up can increase efficiency in measurement operation (Approx. 30 seconds after Turning-ON the power).




## **Front Panel**

- 1 15.6-inch Large Size Touch Screen
- 2 Input Channels 8CH/4CH
- ③ Probe Power Supply for IWATSU Branded Current/High Voltage Differential Probes
- Measurement Parameter Display Max. / Min. / Ave. values for up to 8 parameters
- S ZOOM Function Two ZOOM buttons allow to enlarge waveforms in different positions.
- (6) USB Host Terminal (Front 2, Left Side 1) Mouse and keyboard can be connected. Display Image and waveform data can be saved to USB memory.

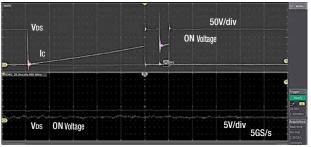
## Left Side Panel

- USB/LAN Interface for Remote Control
- ® DVI Interface The screen can be output to an external display.
- 9 AUX OUT Terminal





## Full-Time High Resolution 12-bit & Low Noise, Max. 16-bit equivalent (High Resolution Mode)



Enlarged waveform of Power device (GaN) switching waveform and ON voltage (VDS)

### 12-bit ADC

16-bit waveform display with the High Resolution Mode

#### Application:


For switching waveforms (ON voltage, etc.) of a power device, lightning surge waveform observation etc.

It can be used in R&D, production and QA of automotive components and Semiconductors etc.

### **Comparison of Vertical Resolution**



Large noises are observed when enlarged with 8-bit due to effect of low resolution.



### Analog Channel Max. 8CH



Frequency Bandwidth : 1GHz/500MHz/350MHz

Max. Sampling Rate : Max. 5GS/s (Channel Combine)

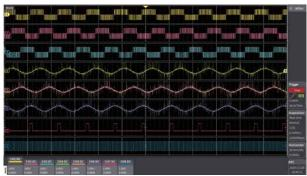
Max. 2.5GS/s (Channel Combine)

Max. 8CH Waveform Operation (MATH)

### Application:

For observation of voltage/current/sensing/ECU signal waveforms of automotive inverters, etc.

It can be used in R&D, production and QA of automobile, machine tools, robots, and production equipment.



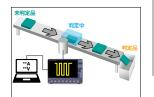
Screen dispaly example with 8CH input

## High-speed Data Transfer

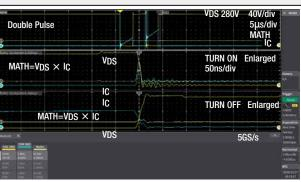
Achieved 15 times faster transfer rate than conventional models.

High-speed transfer of High resolution waveform, and measurement parameters.

- Improvement of Takt Time of production equipment
- Suitable for high-speed transfer of waveform data for simulation



### Simultaneous enlargemen of 2 different positions



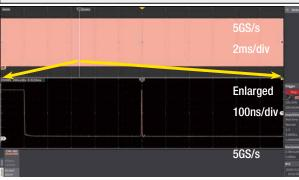
Display of enlarged Double Pulse waveform of power device (GaN) Turn-ON and Turn-OFF waveforms.

Since the waveforms of two different positions can be enlarged simultaneously, the Turn-ON and Turn-OFF losses of a power device can be observed.

#### Application:

For loss analysis (Double Pulse Test) of Power Devices.

## ■ Memory Length 120M-point as standard



Memory length up to 120M-point (Channels combine), 60M-point (All channels)
The Replay function (memory sprit display) allows to identify changes in the waveform after measurement.

### Application

For observation of Behavior of equipment after Turn-ON, Stability of a Power Converter, and Changes in waveform distortion of encoder pulses. It can be used in R&D, production and QA of automobile, machine tools, robots, and production equipment.

Also suitable for Loss analysis (Double Pulse Test) of Power Devices.

## Compatible with variety of probes

### DS-8000 Series can be connected to various Current and Voltage probes.



### Rogowski Coil Current Probe

SS-280A-H Sereis -40°C to 150°C, 30A to 12kApeak



High Voltage 400MHz Deferential Probe

BumbleBee Max. 2kVrms (at 500:1)



### **High Voltage Probes**

PHV Sereis
Max. 4kV peak



### FET Probes

TETRIS Sereis
Frequency bandwidth 1GHz

Specifications	DS-8000 Sereis					
Model	DS-8034	DS-8038	DS-8054	DS-8058	DS-8104	DS-8108
Input Channels	4	8	4	8	4	8
Frequency Bandwidth	350MHz		500MHz		1GHz	
Input Impedance	$50\Omega\pm1.5\%$ / $1$ M $\Omega\pm1\%$ // $1$ 6pF $\pm2$ pF					
Input Coupling	GND, DC1M $\Omega$ , AC1M $\Omega$ , 50 $\Omega$					
Input Sensitivity	1mV to 1V/div (50 $\Omega$ , 1-2-5 Sequence) 1mV to 10V/div (1M $\Omega$ , 1-2-5 Sequence)					
ADC Resolution	Real Time: 12-bit, High Resolution Mode: Max. 16-bit					
Time base Range	500ps/div to 50s/div				200ps/div to 50s/div	
Time base Accuracy	less than 10ppm					
Acquisition memory length	60M-point (All channels) / 120M-point (Channel Combine)					
Sampling Rate	5GS/s @12-bit (Channel Combine) 2.5GS/s @12-bit (All channels)					
Trigger	Edge, Edge OR, Edge Alternate, Pulse Width, Period, Pattern, Dropout Serial Trigger (UART, 12C, SPI)					
Trigger Coupling	AC, DC, HF Rej, LF Rej, Noise Rej					
Operation (MATH)	Addition, Subtraction, Multiplication, Division, Integration, Differentiation, Absolute Value, Inversion, FFT					
Parameter Measurement	Vertical Axis (12 items):  Maximum, Minimum, Peak-Peak, RMS, Cycle RMS, Mean, Cycle Mean, Top, Base, Top-Base, +Overshoot, -Overshoot Horizontal Axis (15 items): Frequency, Period, +Pulse Count, -Pulse Count, +Pulse Width, -Pulse Width, Duty Cycle, dV/dt, Integral, Integral(Absolute), Integral(Positive), Integral(Negative), Skew@Level, Transition Time					
Frequency Counter	Resolution: 6-digit, Frequency Bandwidth: 4Hz to 1GHz (Upper limit is limited by the frequency bandwidth of the model)  Accuracy: 10ppm					
Display	15.6-inch, Full-HD (1920x1080), Electrostatic Touch Screen					
Remote Interface	LAN, USB					
Power Supply	100 to 240V AC, 50 to 60Hz					
Demensions	445 (W) x 324.6 (H) x 200 (D) mm					
Wight	Approx. 11.5kg					
Power Consumption	360VA (325W)					
Standard Accessory	Panel Cover, Power Cord, Passive Probe x 4, Instruction Manual (CD), Accessory Storage Bag					

<sup>\*\*</sup>The products shown in this catalogue are current models at the date of publication. Design and specification are subject to change without notice for improvement.

\*\*All enterprises including National instruments and Microsoft, etc. and product names mentioned are trademarks or registered trademarks of the respective owners.

\*\*Some of the products are Regulated Products subject to the ForeignExchange and Foreign Trade Control Law of Japan. Export should not be allowed without appropriate governmental authorization. Please ask our sales office whether the product concerned is a Regulated Product(s).



Overseas Sales Sect. Sales Dept. No.2

7-41, Kugayama 1-chome, Suginami-ku, Tokyo, 168-8501 Japan Tel: +81-3-5370-5483 Fax: +81-3-5370-5492